# CAREER DECISION-MAKING WORKBOOK

The Canadian Career Development Foundation



2015

# If you are unsure what you want to do after school or throughout your career, this guide is for you.

It has three sections:

#### 1. KNOW YOURSELF



Section 1 will help you define your *personal profile* (values, personal characteristics, abilities, and interests) and identify possible occupations that will fit your profile.

#### 2. KNOW THE LABOUR MARKET



Section 2 will show you how to research possible occupations using the Internet, networking and interviews with people.

#### 3. PUT IT ALL TOGETHER

Section 3 will help you to establish a career goal and develop an action plan to reach that goal.

You may not need to do all sections of this guide. Each section includes worksheets that will support your career exploration. It is up to you to decide which worksheets you want to use.

If you want to find a specific activity or work sheet as you're working through the guide, you can use the Page Finder on pages 73-74 (the last pages of this guide). It provides a listing of all the content of the manual and the corresponding page numbers.

In addition to the guide, you will need access to a computer not only to access self-exploration quizzes in recommended websites, but also to research occupations that may fit your personal profile.

If you need any help with computer use or additional resources, visit your local library, guidance office, post-secondary Career Centre or provincial/territorial employment service.

Researching occupations may seem overwhelming. This guide will take you step-by-step to get clear about what you want and how to get there.

## CAREER DECISION-MAKING GUIDE SECTION 1

#### 1. KNOW YOURSELF

This section will help you look at 2 things:

- Yourself:
  - What are my values?
  - What are my personal characteristics?
  - What are my abilities?
  - What are my interests?
- Occupations:
  - What occupations interest me and might be right for me?

## Is this section really for you?

This section will help you create your personal profile to ensure that your chosen occupation is a good "fit" for you.

Here's a guick check-in to see if this section is relevant to you:

1. I am clear about the values that are important for me



2. I know my personal characteristics



3. I am clear about my interests



4. I can name occupations that interest me and are a good fit



If you did <u>NOT</u> answer a full "YES" to one or more of these questions, then this section could be useful to you.

If all your answers were a full "YES", you can go directly to **SECTION 2 (Know the Labour Market) on page 31.** 

Most of us need to make career choices more than once in our life. To do it well, you need to have a good idea about who you are and what you like. In this section you will have the chance to think about things you may not have thought about before. This section includes worksheets and resources that will help you:

#### a. KNOW YOURSELF

- Values Worksheet
- Personal Characteristics Worksheet
- Abilities Worksheet
- Interests Worksheet
- Personal Profile

#### **b.** LOOK AT OCCUPATIONS

Occupations of Interest

#### c. ACCESS RESOURCES

- Career Exploration Websites
- Sector Matrices

In addition to using this guide, you can visit websites with quizzes that will help you identify your values, personal characteristics, abilities and interests and provide lists of occupations that match your answers. Here are four recommended sites to get started:

- www.careercruising.com you'll need an access code to sign in. If you
  don't already have one, visit your local library, guidance office, postsecondary Career Centre or provincial/territorial employment service. For
  Step 1, do the Career Quizzes and get matched up to occupations. Print the
  occupations and results and keep them in your folder.
- www.jobbank.gc.ca when the "Home Page" opens choose "Career Navigator", create an account, and do any quizzes you like. They will give you a list of occupations or fields of work to explore. Print each quiz you do and keep it in your folder.
- <a href="http://careerplanning.about.com/od/careertests/">http://careerplanning.about.com/od/careertests/</a> when the "Home Page" opens scroll down the page to "Browse Topics" and select "Self-Assessment". When the Self-Assessment page opens select "Career Tests" where you will be able to take free career tests. They will give you a list of occupations or fields of work to explore. Print the occupations and results and keep them in your folder.
- www.setyourownpace.org When the home page opens select "Enter".
   Click on the Icon to the left of "Step 1: Identify Interests" to find some self-interest activities and a short video called "How to Choose the Right Career". Print the lists you create and keep them in your folder.
- <a href="http://www.manitobacareerdevelopment.ca">http://www.manitobacareerdevelopment.ca</a> Click on "Get Started" and choose "Interests, Values, Strengths and Skills". You'll find all kinds of quizzes and self-assessments that you can complete.

You are ready to start building your <u>Personal Profile</u>. The first activity you will work on is "My Values Worksheet".

TIP: Don't forget to print off your results and the suggested occupations to keep in your folder.

## **Values Worksheet**

Most people are happiest doing work that allows them to live according to their values.

Here are some examples of values. Start by circling any that apply to you. If some important values are missing, write them in the blank boxes.

Love/Friendship	Harmony	Prestige/Recognition
Money	Honesty/Sincerity	Progress/Innovation
Autonomy/Independence	Humour	Promoting Peace
Beauty	Integrity	Human Relations
Competition	Justice	Respect of self and others
Physical comfort	Freedom (to act and express views)	Personal achievement
Contributing to society	Leisure/Having fun	Health
Creativity	Loyalty	Personal satisfaction
Culture/Language	Modesty	Career security
Reaching my full potential	Optimism	Belonging
Education/Knowledge	Order	Social status
Cooperation	Openness	Work
The Environment	Perseverance	Variety/Change
Excellence	Punctuality	
Family	Power	

If you were allowed to have only 3, which ones would you keep? Put these 3 values on your *Personal Profile Worksheet* on page 13:

## **Personal Characteristics Worksheet**

You have specific characteristics that make you unique – and especially well-suited for certain jobs.

Here are some examples of personal characteristics. Circle any that describe you. If some important characteristics are missing, write them in the blank boxes.

Precise	Curious	Intuitive	Realistic
Down to Earth	Determined	Cheerful	Reflective/Thoughtful
Ambitious	Disciplined	Loyal	Reserved/Shy
Likable	Discrete	Methodical	Respectful
Attentive	Dynamic	Careful	Responsible
Independent	Emotional	Optimistic	Imaginative
Innovative	Energetic/Enthusiastic	Organized	Sensible
Adventurous	Reliable	Original	Serious
Persistent	Demanding	Open	Helpful
Calm	Expressive	Passionate	Sociable
Holistic	Entrepreneurial	Persevering	Analytical
Competitive	Flexible	Perceptive	Spontaneous
Confident	Generous	A Perfectionist	Sympathetic
Convincing	Honest	Patient	Tolerant
Courageous	Innovative	Positive	Brave
Creative	Honorable	Practical	
Critical	Tactful		

If you were allowed to have only 3, which ones would you keep? Put these 3 on your *Personal Profile Worksheet* on page 13.

## **Abilities Worksheet**

You can develop abilities at home, school and work and in your leisure and volunteer activities. You can do some things better than others. It is important to recognize what you do well and bring to a job.

Here are some examples of abilities. Circle any that you have. If some important abilities are missing, write them in the blank boxes.

Helping others (listening, understanding)	Giving instructions, information	Operating heavy equipment
Learning new things	Negotiating	Public speaking
Working with others	Developing strategies	Making decisions
Assembling things	Writing (grammar, spelling)	Preparing text, documents
Singing	Explaining or teaching	Predicting consequences
Classifying objects, documents	Researching	Selling
Understanding/Speaking other languages	Planning	Repairing (computers, things)
Composing (text, music)	Improvising	Summarizing
Driving	Manual labour	Problem-solving
Editing/Correcting text	Managing stress	Working with numbers
Creating/Inventing	Establishing systems/processes	Using camera equipment
Working independently	Interviewing people	Using different software
Consulting with people	Playing a musical instrument	Using laboratory apparatus
Drawing/Reproduction	Reading comprehension	Using tools (saw, hammer)
Leading a group discussion	Navigating online	Training animals
Giving good advice	Analyzing (text, data)	Making lists (of things, priorities)
Comparing (things, data)		

If you were allowed to have only 3, which ones would you keep? Put these 3 abilities on your *Personal Profile Worksheet* on page 13.

### **Interest Worksheet**

The things you like to do can often give you an idea of the kind of job that you would be good at. Do you know the field of work you would enjoy most?

Here's a quiz that can help you sort out your interests. Respond "Yes" or "No" to the statements.

To find out areas of work that may interest you, compare your answers to the numbers in the following groups.

#### Numbers 1, 5, 9, 12, 15, 16, 18, 23.

If you have responded "Yes" to most of these numbers, you are probably a hands-on "THINGS" person. You like to work with tools and machines, make things with your hands, fix and maintain equipment, or find out how things work. Jobs you might like are found in engineering, product manufacturing, construction, repair and servicing, transportation, trades and technology.

#### Numbers 2, 4, 7, 10, 13, 19, 21, 24.

If you have responded "Yes" to most of these numbers, you are probably an "INFORMATION" person. You like to express yourself through writing, music or art, perform experiments or research, solve puzzles and problems, or study and read. Jobs dealing with information are found in arts and entertainment, business and finance, scientific research, sales and services, tourism, law and government.

#### Numbers 3, 6, 8, 11, 14, 17, 20, 22.

If you have responded "Yes" to most of these numbers, you are probably a "PEOPLE" person. You like to care for and help others, encourage people, work as part of a team, and lead and supervise others. Jobs dealing with people are found in health care, education and training, social work and counselling, and religion.

If you responded "Yes" to numbers from each group, it could indicate that you don't have a clear preference for a specific type of job. You may be suited for a job that combines a number of these interests.

After you do this Quiz, go back and circle your top 3 interests and write them on your Personal Profile Worksheet on page 13:

		Yes	No
1.	I'd rather make something than read a book.		
2.	I enjoy problem-solving games and		
3.	working at puzzles. I like helping others when they need		
4.	it. I enjoy reading and learning about		
_	new topics.		
5. 6.	I like working with my hands. I like being the leader in a group of		
0.	people.	_	_
7.	I prefer to know all the facts before I		
8.	tackle a problem.  I like to take care of other people.		
9.	I enjoy designing, inventing or		
10.	creating things. I enjoy expressing myself through		
10.	art, music, or writing.		
11.	-		
12.	with people all day. I like working with materials and		
	equipment.		
	I enjoy learning new facts and ideas.		
14.	I find co-operating with other people comes naturally to me.	Ш	Ш
15.	I like finding out how things work by		
1.0	taking them apart.		
16.	I would rather work with machines and things than with people.		Ш
17.	I can usually persuade people to do		
18.	things my way. I enjoy building and repairing things.		
19.	I enjoy the research part of my		
	projects.		
	I like being with people.		
21.	I enjoy thinking up different ideas and ways to do things.		
22.	I like hearing other people's		
23.	opinions. I enjoy learning how to use different		
23.	tools.		
24.	I find it easy to follow written		
	instructions		

## **Personal Profile Worksheet**

Now that you have transferred the results of the work you have done with the 4 worksheets, you can have a look at your personal profile. This profile will be very useful when you are researching occupations. It will serve as a reference for choosing an occupation that fits you.

#### **My Top Values**

- ♥ I value...
- ♥ I value...
- ♥ I value...

#### **My Top Characteristics**

- ✓ I am...
- ✓ I am...
- ✓ I am...

#### **My Top Abilities**

- ☆ I am really good at ...
- ☆ I am really good at ...
- ☆ I am really good at ...

#### **My Top Interests**

- I really like...

## **Occupations of Interest**

As you have a clearer idea of your values, personal characteristics, abilities and interests and you took the time to look at your personal profile, you are now in a good position to start looking at occupations that might suit your profile.

To connect your profile to specific occupations, you can consult any of the following sources:

- www.careercruising.com You'll need an access code to sign in. If you don't already
  have one, visit your local library, guidance office, post-secondary Career Centre or
  provincial/territorial employment service. If you used it to complete self-assessment
  quizzes and exercises, it will provide you with a list of occupations that match your
  profile. Print the occupations and results and keep them in your folder.
- www.jobbank.gc.ca once you've used the "Career Navigator", create an account, and
  do the quizzes, it will give you a list of occupations or fields of work to explore. You can
  also click on "Explore Careers" and you'll find lists of occupations. You can find out
  about local wages and outlooks, education programs and the skills/knowledge required.
- 3. <a href="http://careerplanning.about.com/od/careertests/">http://careerplanning.about.com/od/careertests/</a> Once you have completed the Free Career Tests to help you identify your interests and work style, you will be given a list of careers that match.
- 4. <a href="http://www.manitobacareerdevelopment.ca">http://www.manitobacareerdevelopment.ca</a> Many of the quizzes in the "Get Started" section will link you with suggested occupations.
- 5. <a href="http://www.youth.gc.ca/eng/home.shtml">http://www.youth.gc.ca/eng/home.shtml</a> On the left hand menu under "Life Events" select "Find a Job". When the page opens look to the left hand menu again and select "Careers" under "Topics". Select "Potential Fields of Work" from this page. You will find a wide range of industries and occupations to choose from.
- 6. You will find a list of occupations from the Sector Information Charts in the resources at the end of this section. These are just a few examples of the range of jobs within a few sectors. In addition, the New Brunswick Economic Growth Strategy website <a href="http://www2.gnb.ca/content/gnb/en/departments/economic development/ecdev.htm">http://www2.gnb.ca/content/gnb/en/departments/economic development/ecdev.htm</a> I offers information on New Brunswick Industry Sectors.
- 7. Any of the Career Exploration Websites listed at the end of this section (page 16).

As you look at occupations, keep a record of the ones that seem to be a good match for you. Don't get discouraged by the size of the lists. Try to stay connected to yourself and your personal profile. Be aware of your reactions to the occupations.

Now you are going to narrow your list of occupations using your knowledge of yourself and your best judgment with the information you have. In the next section, you will research these chosen occupations in more depth.

To narrow your choices, start by choosing 10 occupations that interest you and could be a match for your personal profile. Remember, nothing is perfect. You want to get as close as possible to your profile given the information you have right now.

Write down these 10 occupations:

- 1.
- 2.
- 3.
- 4.
- 5.
- 6.
- 7.
- 8.
- 9.
- 10.

Now, cut down the list to the 4 occupations that you think would interest you the most. Write them in the numbered spaces below.

- 1.
- 2.
- 3.
- 4.

#### CONGRATULATIONS! YOU HAVE COMPLETED SECTION 1.

#### You can now:

- take these 4 occupations to SECTION 2
- research them in more depth
- find out what you would be doing, wages you might be making, the training you would need, and prospects for work in the future.

## **Career Exploration Websites**

#### **Career Cruising** (www.careercruising.ca):

get an I.D. and password from the resource centre staff. It includes occupational information, career quizzes, information about educational institutions and videos of working people.

#### **Government of Canada**

(www.jobbank.gc.ca): includes information on occupations in Canada by occupational code, educational program or by wages and outlook or skills and knowledge.

**Monster.ca** (<u>www.monster.ca</u>): provides access a wealth of job descriptions as well as self-assessment quizzes.

#### **Careers That Work**

(<u>www.careersthatwork.ca</u>) provides career resources to help with career planning, job search strategies and labour market information.

#### **Youth Employment Information**

(<u>www.youth.gc.ca</u>): shows how to plan your career, learn about your interests and skills, and much more.

#### **Essential Skills Profiles**

(<a href="http://www.esdc.gc.ca/eng/jobs/les/index.shtml">http://www.esdc.gc.ca/eng/jobs/les/index.shtml</a>): find hundreds of Essential Skills profiles under "Access the Profiles".

## **Skills Canada** <u>www.skillscanada.com</u>): includes information regarding the many skilled trades and technologies careers.

#### The Canadian Apprenticeship

**Forum** (<u>www.caf-fca.org</u>): find links to all Provincial/Territorial apprenticeship branches and key industry partners.

#### **Career Directions**

(http://www.ccdf.ca/ccdf/wp-content/uploads/2010/12/Career Directions profiles.pdf): provides detailed information on 186 occupations which do not require a university degree.

#### **Career Planning**

(<a href="http://careerplanning.about.com">http://careerplanning.about.com</a>): includes career planning resources and tools to help you choose your career path or make a career change.

## **Sector Information Charts**

Industries (sometimes called Sectors) in Canada have councils and websites with information about their industry.

The Information Charts on the next pages show some industry job titles and what level of skill you need for the job. The charts also indicate a possible career path. These are *just a few examples*, but they give you an idea of the wide range of jobs in a sector and how you can move inside the sector once you're in.

Sometimes you can find a job title you are interested in listed in more than one sector. This shows you may be able to change from one industry to another.

Interested in an industry? Look at different areas and levels of jobs in the chart for that industry.

Interested in a job title? Go to <u>National Occupational Classification</u> (NOC) to find out more about that job.

## **Apparel Occupations Information Chart**

Skill level	Administration	Marketing	Production	Other Support Services
Management	General Manager; Human Resources Manager; Financial Manager; Information Technologies Manager	Marketing Manager; Product Manager; Sales Manager; Customer Service Manager	Production Manager	Support Services Manager; Logistics Manager
Supervisor	Training Coordinator; Information Systems Administrator	Advertising and Promotion Coordinator	Cutting Room Supervisor; Production Supervisors - (traditional & modular); Quality Control Supervisor; Planning Coordinator	Production Sourcing Supervisor; Warehouse Supervisor; Logistics Coordinator; Storekeeper
Skilled Worker	Human Resources Technician; Accountant; Programmer Analyst; Computer Technician; Database Coordinator; Buyer; Executive Secretary	Designer; Illustrator; Pattern Maker; Sample Maker; Costing Technician; Marketing Analyst; In-store Merchandiser	Engineering Production Specialist; Production Technician; Quality Assurance Coordinator; Pattern Grader (computer & manual); Sewing Machine Operators— (traditional & modular); Presser; Marker Maker (computer & manual); Spreader; Cutting Machine Operator— (computer); Cutter (by hand/electrical machine-cutter/electrical knife)	Sewing Machine Mechanic; Fabrics and Notions Sourcer; Fabric Technologist; Fashion Product Buyer; Trucker
Entry Level Worker	Data Entry Clerk; Payroll Clerk; Accounting Clerk; Office Clerk; Receptionist	Customer Service Clerk	Product Specification Clerk; Stacker; Bundler; Pairing Clerk; Quality Inspection Clerk	Housekeeping Clerk; Building & Equipment Maintenance Clerk; Raw Materials Control Clerk; Import Clerk; Export Clerk

## **Automotive Repair and Service Information Chart**

Skill Level	Automotive Service Technician	Collision	Retail	General Industry
Entrepreneur	Shop Owner/Operator	Shop Owner/Operator	Owner/Operator	Owner/Operator
Manager/Trainer	Service Manager	Service Manager	Automotive Retail Sales; Office Manager; Human Relations/Director; Director of Communications; Wholesales & Distribution Manager	High School Transportation Program Instructor; Office Manager; Director of Staff Technical Training; Warranty Administrator
Specialist	Electrical & Fuel; Exhaust Heating & Cooling Technician; Steering, Suspension Brakes Transmission Specialist; Tune Up AST Computer Specialist	Collision Estimator	Computer Specialist	Computer Specialist
Supervisor/Team Leader	Shop Foreperson; Service Advisor	Shop Foreperson; Service Advisor		
Skilled Worker	Automotive Service Technician; Tire Repair Technician; Truck and Transport Mechanic	Claims Adjuster; Warranty Administrator; Frame Alignment Technician; Body Repair Technician; Collision Repair Technician	Parts Person; Salesperson; Paint; Body Equipment Jobber	Automotive Upholsterer; Automotive Journalist; Motorcycle Mechanic; Auto Recycler; Multimedia Installation Technician
Entry Level Worker	Automotive Glazier; Tire Installer; Oil and Lube	Automotive Painter; Detailer; Warehouse Personnel; Service Station Personnel; Tow Truck Drivers	Dealership Lot Attendant; Dealership Support Staff	

## **Aviation Information Chart**

Level	Maintenance	Manufacturing	Servicing	Airport
Executive/ Management	Chief Operating Officer; Director of Quality Assurance; Director of Environment, Health and Safety; Director of Maintenance; Aviation Maintenance Inspector; Maintenance Manager; Shop Inspector; Technical Trainer; Quality Assurance Inspector; Aircraft Equipment Support Manager; Aircraft Servicing Manager; Engineering Manager	Chief Operating Officer; VP Programs and Strategic Planning; VP Marketing and Operations; Director of Quality Assurance; Director of Environment, Health, and Safety; Industrial Production Managers; Quality Assurance and Control Technicians; Engineering Managers; Manager of Special Processes; Manager for Aircraft Modifications; Trainers	Chief Operating Officer; VP Operations; Director of Quality Assurance; Operations Manager; Station Manager; Domestic and International Flights Manager; Cargo Services Manager	Airport Director; Airport Assistant Manager; Technical Support Manager
Skill Level A - usually require university education		Materials Engineers; Mechanical Engineers; Electrical and Electronics Engineers; Computer Software Engineers; Computer Systems Analyst; Industrial Engineers; Materials Engineers; Design Engineers; Structural Dynamics Engineer; Process and Production Designers; Metallurgical/ Chemical Engineers		Airport Engineers; Airport Safety Personnel
Skill Level B – usually require industry experience and certification plus the required occupational education or apprenticeship training	Quality Assurance Personnel; Machine Shop Team Leaders; Quality Assurance Control Technician; Shop Leader	Production and Operations Supervisor; Special Processes Inspector; Welding Supervisor; Aircraft Inspectors; Supervisor; Machinist	Line Crew Supervisor	

Level	Maintenance	Manufacturing	Servicing	Airport
Skill Level C – usually require college education or apprenticeship training and occupational certification	Special Processes Technician; Aircraft Reciprocating Engine Technician; Helicopter Dynamic Components Overhaul Technician; Aircraft Maintenance Technician; Aviation Mechanical Component Technician; Aviation Non-destructive Inspection Technician; Aviation Painter; Aircraft Structures Technician; Aircraft Interior Technician; Aviation Machinist; Aviation Welding Technician; Aircraft Maintenance Engineer; Aviation Electrical/ Electronic/ Instrument Component Technician; Aircraft Propeller Systems Technician; Aircraft Gas Turbine Engine Repair and Overhaul Technician; Avionics Maintenance Technician	Mechanical Technician; Chemical Technician; Aircraft Reciprocating Engine Technician; Engineering Technicians; Aircraft Propeller Systems Technician; Aviation Machinist; Tool and Die Maker; Aircraft Interior Technician; Avionics Maintenance Technician; Aviation Welding Technician; Aircraft/Aviation Painter; Aircraft Simulator Technician; Aviation Electrical/Electronic Instrument Component Technician; Industrial Technicians and Technologists; Aviation and Aerospace Drafting Technicians and Technologists; Special Processes Technicians	GSE Mechanic; Baggage Systems Operators	Flight Instructor; Licensed Aviation Mechanic
Skill Level D – usually require secondary school and/or occupation- specific training	Aircraft Cleaners; Stores/Materials Specialists	Aircraft/Aviation Product Line Worker; Electrical/ Electronic Assembler; Mechanical Assembler; Structural Assembler; Aviation Stores Personnel; Aviation Tool Room Issuer; Materials Handling Worker; Composite Fabricator; Aviation Other Components Assembler; Aircraft Assembly Inspector	Refuelers; Ground Services; Aircraft Movement; Passenger Service Agent; Payload Handling; Aircraft Groomer; De-Icer	Airport Service Personnel; Linespersons

## **Environment Career Information Chart**

Skill Level	Environmental Protection	Conservation and Preservation of Natural Resources	Environmental Sustainability
Management (subject experts but manage these activities)	Environmental Occupational Health and Safety Specialist; Hydrogeologist; Soil Conservationist; Waste Management Specialist; Environmental Engineer	Wildlife Biologist; Restoration Biologist; Wetland Biologist; Fisheries Specialist; Forester; Agricultural Specialist; Soil Scientist	Science Teacher; Environmental Training Specialist; Environmental Marketing Specialist; Public Relations Manager; Environmental Economist
Specialist (subject experts)	Industrial Hygienist; Remediation Specialist; Epidemiologist; Meteorologist; Hazardous Materials Specialist; Environmental Auditor; Environmental Lawyer	Zoologist; Oceanographer; Botanist; Arborist; Entomologist; Agronomist; Geologist; Geophysicist; Environmental Compliance Specialist; Ecologist	
Technical	Air Quality Technician; Water and Wastewater Laboratory Technician; Industrial Waste Inspector; Environmental Planner; Environmental Technician; Pollution Control Technologist	Landscape Architect; Forestry Technician; Agriculture Technologist; Geological Technician	

## **International Trade Occupations Information Chart**

Area	Entry Level	Operational Level	Management Level
International Sales & Procurement	Accounting Clerk; Executive Assistant	Export Sales Representative; International Trader; Foreign Trade Consultant; Fashion Buyer; Purchasing Officer; Food Products Sales Representative	International Sales Manager; Procurement Manager
International Operations Management	Accounting Clerk; Executive Assistant	Project Director; International Management Consultants	Country Manager
International Logistics	Accounting Clerk; Executive Assistant	International Shipping Specialist; Customs Broker; Customs Inspector	Corporate Logistics Manager
International Financial Services	Accounting Clerk; Executive Assistant	Foreign Investment Analyst; Commercial Bank Officer; Central Bank Officer; Insurance Agent; Risk Analyst	International Treasurer
Foreign Trade & Investment Accounting	Accounting Clerk; Executive Assistant	International Tax Accountant; International Consolidation Accountant; Transfer Pricing Specialist	
International Law	Legal Assistant; Executive Assistant	Commercial Trade Lawyer; International Investment Lawyer; International Regulatory Lawyer	
International Electronic Infrastructure Specialists	General Office Clerk; Executive Assistant	Electronic Communications Specialist; Information Technology Specialist; Satellite Applications Specialist	
Market Access & Trade Promotion	General Office Clerk; Executive Assistant	Trade Analyst	Foreign Service Officer – Trade Commissioner
Activities Related to International Affairs	Legal Assistant; Executive Assistant	Economic/Social Development Officer Environmental Research & Regulation Consultant; International Education Consultant; Democracy & Government Assistance Officer	

## **Public Relations Information Chart**

Level	Job Title	
Executive	Vice-President, Corporate Communications; Manager, Public Affairs; Director, Community Relations; Director, Corporate Sponsorship; Vice-President, Public Relations	
Supervisory/Specialist	Supervisor, Customer Relations; Industry Relations Consultant; Member Relations Advisor; Media Relations Specialist; Public Affairs Supervisor	
Skilled Worker	Coordinator, Investor Relations; Coordinator, Web Site Development; Special Events Officer; Donor Relations Assistant; Internal/Employee Communications Officer; Government Relations Officer	

## **Software Information Chart**

Grouping	Streams	Executive/Management	Technical/Specialist
Informatics Technical	Software Design & Delivery; Analysis Design; Analysis Programming; Programming Web Design	Project Manager – Computer Systems	Computer Software Engineer; Applications Analyst – Computer Systems; Programmer Analyst; Application Programmer; Web Designer
Informatics Evaluation	Business Analysis & Service Level Management; Capacity & Performance Technical Architecture	Project Manager – Computer Systems	User Support Analyst; Computer Hardware Engineer; Computer Systems Engineer
Informatics Business	Informatics Management; Informatics Consultancy; Problem Management; Project Management	Data Processing Manager Systems Development Manager Information Systems Manager Project Manager	Computer Consultant ; Informatics Consultant ; E-Commerce Consultant ; Client Support Representative; Project Support Specialist
Informatics Operations	Operations Routine; Systems Programming; Audit	LAN Manager	LAN Administrator; Network Operator; Network Developer; Scientific Programmer
Informatics Integrity	Network Support; User/Technical Support; Help Desk; Security; Quality Assurance; Testing	Quality Manager; Information Systems Manager	Network Analyst; Capacity Planner; Support Analyst; Security Analyst; Informatics Quality Assurance; Technical Analyst
Informatics Data	Data Administration; Database Administrator	Data Manager; Data Warehouse Manager	Database Analyst; Data Dictionary Administrator; Database Administrator; Systems Engineer
Informatics Education	Education/Training Management; Technical Writing	Training Manager	Training Coordinator; Staff Development Officer; Technical Writer; Documentation Support Writer

## **Supply Chain Logistics Information Chart**

Skill Level	Warehousing & Distribution	Traffic & Transportation	Purchasing	Inventory Management & Control	Production & Materials Movement
Entrepreneur	Owner/ President – Warehouse; Owner/President – International Freight Forwarding	Owner/President – Transport Company (Trucking, Rail, Air, Maritime); Owner/President – International Freight Forwarding	Consultant; Vice President, Logistics; Vice President, Procurement; Vice President, Supply	Consultant; Vice President/Director of Warehousing and Distribution; Vice President, Supply	Vice President, Manufacturing; Vice President, Production
Manager	Director, Warehouse Operations; Warehouse Manager; Warehouse Operation Manager; Loss Prevention Manager	Fleet Manager; Terminal Manager; Traffic Manager	Director of Logistics; Maintenance Manager; Purchasing Officer; Purchasing Manager	Director/Manager; Warehouse and Inventory Manager	Assembly Line Manager; Manufacturing Manager; Production Manager
Specialist	Packaging Supervisor; Bulk Product Handling Systems Engineer	Rates Analyst; Customs Broker; Account Manager; Broker; Routing Specialist; Air Freight Specialist (Freight Forwarding); Ocean/Surface freight Specialist (Freight Forwarding)	Buyer; Contract Administrator; Cost Analyst; Purchasing Coordinator	Inventory Method Analyst; Inventory Planner; Senior Inventory Analyst	Cost Analyst; Master Production; Scheduler Production Planning Engineer
Supervisor/ Team Leader	Receiver; Shift Leader Shipper; Systems Supervisor; Warehouse Supervisor	Coordinator; Dispatcher; Foreman; Stores Administrator; Shipper/Receiver	Purchasing Manager; Purchasing Supervisor; Regional Representative; Senior Buyer	Coordinator; Foreman/Supervisor; Inventory Verification; Team Leader; Purchaser	Forecaster; Foreman; Production Supervisor; Shift Supervisor; Supervisor

Skill Level	Warehousing & Distribution	Traffic & Transportation	Purchasing	Inventory Management & Control	Production & Materials Movement
Skilled Worker	Lead Hand Shipper; Loader; Picker; Stacker; Stock Selector	Brokerage Clerk; Claims Clerk; Driver; Rates Clerk; Truck Driver	Buyer; General Purchasing Clerk; Marketer; Purchasing Clerk	Analyst; Inventory Control Analyst; Inventory Analyst Receiver	Analyst; Assembler; Production Planner; Senior Scheduler
Entry Level Worker	Forklift Operator; Issue Clerk; Labourer; Order Picker; Receiving Clerk	Dock Hand; Freight Checker; Shipping Clerk; Swamper; Yard Driver	Analyst; Catalogue Clerk; Data Entry Clerk; Expediting Clerk; File Clerk	Asset Control Clerk; Inventory Clerk; Inventory Counter; Inventory Verifier; Order Clerk	Assembler; Data Entry/Scheduler; Office Clerk; Picker; Station Packer

## **Tourism Information Chart - Part A**

	Front-Line/Operational	Supervisory		
Accommodation (Front Office)	Front Desk Agent; Guest Service Attendant; Switchboard Operator; Concierge; Reservations Clerk/Agent; Sales Coordinator; Valet; Camp Attendant	Chief Concierge/Guest Services Manager; Public Relations Manager; Sales Manager; Assistant Front Office Manager; Night Manager; Switchboard Manager; Reservations Manager; Camp Counsellor		
Food and Beverage Services	Foodservice Helper/Busperson; Food and Beverage Server; Bartender; Wine Steward; Doorkeeper/Bouncer; Dishwasher/Potwasher; Cook (1 <sup>st</sup> , 2 <sup>nd</sup> , Camp, Chef de parti, journeyman cook)	Food and Beverage Service Supervisor; Maître d'Hôtel; Host/Hostess; Catering Functions Supervisor; Sous Chef; Assistant Chief Steward; Merchandising Outlet Supervisor		
Travel Trade	Reservations Agent; Retail Sales Associate; Travel Counsellor; Tour Guide/On Road Guide; International Counsellor; Sales Representative	Tour Planner; Group Sales Representative; Commercial Account Specialist; Incentive Travel Specialist; Destination Development Specialist; Tour Director; Tour Operator; Sales & Marketing Supervisor		
Transportation (Ground)	Rental Agent (Car or RV); Ticket (Reservation) Agent; Customer Service Agent; Meet and Assist Guide; In-transit Attendant; Taxi Cab Driver; Transfer Officer/Agent	Road Supervisor; Driver Guide/Step on Guide; Market Research Supervisor; Public Relations Supervisor; Advertising Supervisor; Training Representative; Motor Coach Driver		
Attractions	Attraction Facility Guide/Greeters; Retails Sales Associate; Food & Beverage Servers; Gate/Cash Attendant; Concession Attendant; Ride Operators; Assistant Floor Person (casino); Cultural Artist/Craftsperson; Casino Slot Attendant; Food Server Counter Attendant	Ride Operations Supervisor; Concession Operator; Casino Dealer; Amusement Park Supervisor; Public Relations Assistant; Human Resource Assistant; Shift Supervisor; Maintenance/Grounds Supervisor		
Events and Conferences	Concession Attendant; Convention/Meeting Services Guide; Destination Services Representative (Guide on hotel or airport); Sales Representative; Registration Clerk; Audio-visual Technician; Security Officer; Special Events Co-ordinator	Convention/Meeting Planner; Functions Co-ordinator; Program Specialist (AGM business meeting); Catering Co-ordinator (Facility); Banquet Supervisor (Site changes); Sales Manager; Special Events Manager		
Adventure Tourism and Recreation	Retail Sales Associate; Recreational Facility Attendant; Heritage Interpreter; Rental/Repair Technician; Local Tour Guide	Outdoor Adventure Guide; Outdoor Sport/Recreational Instructor; Freshwater Angling Guide; Recreational Facility Supervisor; Marketing Supervisor; Hunting Guide		
Tourism Services	Tourism/Visitor Information Counsellor (Info Centre, Auto Club, etc.); Information Centre Clerk/Guide; Retail Sales Clerk	Tourism/Visitor Information Centre Supervisor; Tourism Trainer		

## **Tourism Information Chart - Part B**

Management	Executive	Entrepreneurial
Front Office/Rooms Division Manager; Director of Sales and Marketing; Executive Assistant Manager; Convention Services Manager; Food and Beverage Manager	Hotel/Lodge Manager; Accommodation/Facilities Manager; Resident Manager; General Manager; Corporate Vice-president; Regional Manager of Chain	There are opportunities for business owners, developers and operators in every tourism sector.

# CAREER DECISION-MAKING GUIDE SECTION 2

#### 2. KNOW THE LABOUR MARKET

To ensure that your choice is well-informed you will follow 3 steps:

- 1. Gather information from electronic, print and broadcast sources
- 2. Gather information from people: friends, relatives, employers, employees
- 3. Compare and rate your chosen options for a good career match

You have just come from SECTION 1. You're now clear about your values, characteristics, abilities and interests, and have a list of occupations that interest you.

IF YOU CHOOSE AN OCCUPATION NOW WITHOUT MORE INFORMATION, YOU MAY INVEST IN TRAINING OR JOB SEARCH ONLY TO FIND OUT

- YOU CAN'T SURVIVE ON THE WAGES...OR
- THE TRAINING IS ONLY OFFERED OUT OF PROVINCE...OR
- THERE ARE DUTIES THAT YOU WERE NOT AWARE OF AND REALLY DON'T LIKE.

This section will help you make a well-informed choice.

## Is this section really for you?

Here's a quick check-in to see if this section is relevant to you:

1. I know where to go for information on occupations

2. I know what pieces of information are important to help me make a career decision



3. I know websites that have the occupational information I need and I can find that information on the sites

4. I know how to use my network of family and friends for information

5. I know how to find employers and employees to interview for information on occupations

6. I know the occupation I want to pursue and am ready to make an action plan to get to it

If you did <u>NOT</u> answer a full "YES" to one or more of these questions, then this section could be useful to you.

If all your answers were a full "YES", you can go directly to SECTION 3 (Career Goal and Action Plan) You research information for decision making all the time: to purchase a cell phone within your budget, to choose an apartment or house to live in, to choose the grocery store that suits your needs for products, price and location.

You already have research skills. But you may **NOT** have experience in using those skills to research occupational information. This section will show you how.

This section includes resources and activities that will help you gather the information you need to make good decisions.

#### a. WHAT I FOUND OUT WORKSHEET

- **b. INDIRECT OCCUPATIONAL INFORMATION** from Internet, publications and broadcast media
  - Where to look
  - What to look for
- c. DIRECT OCCUPATIONAL INFORMATION from people you know and people who know about the occupation
  - Who to ask
  - Where to find them
  - How to do it
  - What to ask
  - Interview Notes Worksheet

#### d. MAKING COMPARISONS

- Comparing what you found and what you know about yourself
- Rating your options

#### e. RESOURCES

- Where to Go for What You Want a chart of career websites and what's in them and notes of interest
- Career Exploration Websites a list of alternative career websites with a brief description of each
- List of Canada's Sector Councils

To start you will need your list of occupations of interest from **SECTION 1** – **Knowing Yourself**.

Copy your list of occupations here.

These are the Occupations from my notes in **SECTION 1** that I want to explore:

- 1.
- 2.
- 3.
- 4.

You can choose to research any or all of your choices.

#### **KEEPING TRACK OF YOUR INFORMATION**

It is important to keep track of your information so you can compare it and use it for your career decision. You can keep track in 2 ways.



**Print the Occupation pages** from the websites you use. Keep your printed pages in this file for later when you are comparing and choosing.



Jot down information on each occupation on the worksheets provided on the next pages. It is helpful to write down your source in case you need to go back for more information.

Information may differ from different sources — you are gathering general information at this point. This will help you decide which occupation you want to pursue for a career and then you will investigate it in even more detail for your local situation.

For a list of **Career Exploration Websites**, please turn to the end of this section (beginning on page 55).

## **Worksheet: What I Found Out**

Photocopy enough BLANK worksheets for each occupation you plan to research.

Occupation name: (From your options list)	What I found out (List all that you found out – from as many sources as you went to.)	Where I found out (Write down your sources here)
<ul> <li>Job description for the occupation: what do they do?</li> </ul>		
<ul> <li>Work conditions: outdoors, indoors, standing, sitting, lifting, writing, hands-on, driving, etc.?</li> </ul>		
<ul> <li>Types of companies/ sectors where this occupation is found</li> </ul>		
<ul> <li>Education/training to get this type of work</li> </ul>		
<ul> <li>Earning potentials –         entry levels and         experienced</li> </ul>		

<ul> <li>Work prospects – will there actually be job openings?</li> </ul>	
<ul> <li>Mobility – in what locations are the most opportunities? Can you take this job to a different industry?</li> </ul>	
<ul> <li>Related opportunities in the industry or occupation</li> </ul>	

**OTHER NOTES...** 

# Your First Resource: Indirect Occupational Information

It is normal to feel stuck when thinking about job options. We all need to know where and how to get started.

**INDIRECT SOURCES** of information are good places to start. They include things like websites, newspapers, government bulletins, radio and TV.

Some sources have more information on occupations than others. In some cases the information is organized so it is easy to find.

Here are some good indirect information sources.

Where you Can Look	What you can look for
http://www.jobbank.gc.ca/home-eng.do?lang=eng to find occupation information from across Canada by city/town	<ul> <li>On the right hand side of the screen "Explore Careers" has information on wages, outlook, educational and skill/knowledge requirements</li> <li>Under "Job Market Trends" you can see information on labour market reports, compare wages/outlooks by occupation or location and projections of future labour market supply and demand</li> <li>Type in a location or job under "Job Search" to identify actual postings in your city/town</li> </ul>

For more **Career Exploration Websites**, please turn to the end of this section (beginning on page 55).

If you want more information from a specific sector like:


















Go to Additional Resources at the end of the section and look under "Where to go for what you Want" for the web address and notes.

You will also find a list of all the Sector Councils with websites and phone numbers.

When you are finished on the Internet you may want to look at **other indirect** sources like:

- The government's Labour Market Bulletin. Look for companies that are expanding, closing or opening for clues on occupation and industry work opportunities.
- Your local newspaper in the employment resource center or library. Notice stories about companies and occupations in the paper. There may be clues about industries that are growing, who may be hiring, jobs that are needed and occupations or industries that are shrinking or disappearing.

This type of information is called "DEMAND" – it refers to whether employers will be "demanding" people for certain jobs. It is helpful to know this before you choose a career.

TIP: Remember to record any relevant information you gather on your <u>"What I Found"</u> Worksheet for each occupation you research.

# Your Next Resource: Direct Occupational Information

Indirect sources of information are great, but it's REALLY important to check out that information with actual employers, employees and educators who work in the field locally. The information you've found from indirect sources may not be complete, may not quite match local realities or might not be fully up-to-date. Direct sources can help you be sure you've got the whole picture.

**DIRECT INFORMATION** comes from people – and people can provide important information you can't find from indirect sources.

#### **Information Interviewing**

#### Why use information interviewing?

... because you choose who to interview and what questions to ask.

- You get first-hand, realistic information and can observe the work site if you go there for the interview.
- You can build more contacts. The person being interviewed may refer you to others who could help you.
- You can practice your interviewing skills without the stress of "the real thing" (a job interview).
- You can hear how others developed their career paths. You can gain important information such as:
  - what kind of personality style is best for this type of work? What do you need to care about?
  - o what about the work is most rewarding?

#### Who can you ask?

People in general are eager to help others, especially if they have information to share. You can get valuable information from:

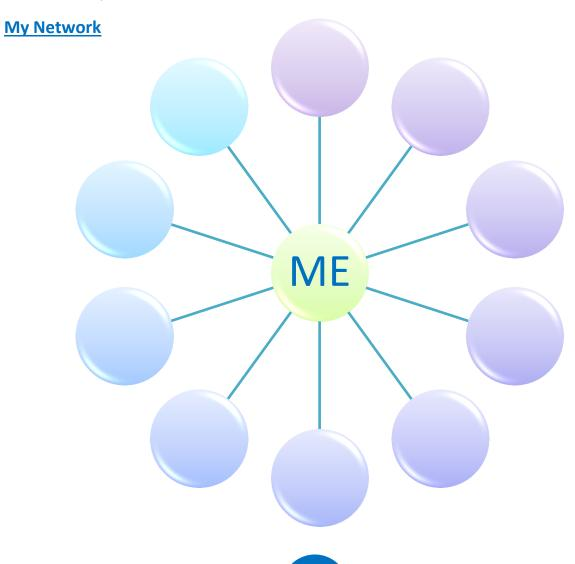
- People who work in the occupation or a similar occupation
- People who hire the people in the occupation
- Union members or association members
- Teachers or trainers in your occupational field of interest
- Student graduates in your field of interest

## Where to Find People to Interview

You can find the names of people who work in this field or companies who hire this occupation from:

- your yellow pages or local business directory (ask resource center staff for this)
- the local education institutions could connect you with graduates in this field
- your local union, association or apprenticeship office (found on your labour market site or yellow pages)
- your network of friends, family or acquaintances.

Don't forget that family and friends often know someone who knows someone who can connect you with someone to interview. It is a nice way to get started with your research task. Make a map of your family, friends and acquaintances whom you could call on for help:



You may be nervous about doing such an interview, but just about everyone is. Here are some TIPS for you...

#### How to conduct an informal interview

1.	<b>DECIDE</b> what job or field of work that you want to learn about.		
2.	IDENTIFY THE PEOPLE TO INTERVIEW. Call the business and ask for the name of the person who is in charge of the unit, department, or the occupation that you are interested in.		

3. **PREPARE FOR THE INTERVIEW**. Read all you can about the job or industry before going to the interview.

You can look at the sector website or a company website for information. Decide what information is important to know about the job, and prepare a list of questions that you would like to have answered. Take the list with you to the interview. There are some suggested questions on the next page.

## Example of Questions to Ask in an Informational Interview

#### **Occupation-specific questions**

- On a typical day in this position, what do you do?
- What training or education is required for this type of work?
- What personal qualities or abilities are important to being successful in this job?
- What are the ideal qualifications for someone in this job?
- What kind of education/training is needed for this position?
- What part of this job do you find most satisfying? Most challenging?
- How did you get your job?
- How do you see jobs in this field changing in the future?
- Is there a demand for people in this occupation?
- With the information you have about my education, skills, and experience, what other fields or jobs would you suggest I research further before I make a final decision?

#### **Career questions**

- What opportunities for advancement are there in this field?
- What are the salary ranges for various levels in this field?
- What are the basic education/training/experience prerequisites for jobs in this field?
- What special advice would you give a person entering this field?
- Which professional journals and organizations would help me learn more about this field?
- What do you think of the experience I've had so far in terms of entering this field?
- From your perspective, what are the problems you see working in this field?
- If you could do things all over again, would you choose the same path for yourself? Why?

#### How to ask for help

Asking for Help. If you are going to ask on the phone or in pers	on, try c	one of
these, but practice before you do it for real:		
"I am interested in finding out more about		_ and I
thought you would be a good person to ask because		·″
"I'm looking for ideas about	and I	
thought of you as someone who might know		"
"I know you might be able to give me some good advice about		
because you"		

- 5. **DO THE INTERVIEW.** Dress suitably and arrive 10 to 15 minutes before the set time. In short, prepare the same as you would for an actual job interview. Refer to your list of questions, but don't be afraid to let the conversation flow or to ask follow-up questions. Use your "Interview Notes" Worksheet (next page) to make notes either during or immediately after each interview. You may ask the person to suggest the names of others who might be able to provide you with more information. Keep your meeting to the amount of time that you requested.
- 6. **RECORD WHAT YOU'VE LEARNED.** Immediately after the interview record any relevant information to your "What I Found Out" Worksheet (page 37-38) for that occupation.
- 7. **SEND A THANK YOU NOTE** to each person you interviewed.

## **Worksheet: Interview Notes**

Photocopy this page for each occupation as you research directly.

The occupation name			
Who I interviewed (name)			
Phone number or email if			
available			
Relation to me or to the			
occupation			
What I found out: write dov	vn what you found out	abou	_
<ul> <li>Wages</li> </ul>		•	Is the occupation changing, how?
<ul> <li>Benefits</li> </ul>		•	What are the best skills and
<ul><li>Are people hiring?</li></ul>			characteristics to win a job like this?
<ul> <li>What do employers</li> </ul>	want for	•	Will there be a need for this
training/education?			occupation in 3-5 years?
Write your notes here a	nd on the back of th	nis p	age:

## **Comparison Chart**

To help in your decision-making, gather your "What I Found Out" Worksheets for each occupation you researched and use them to fill in this chart.

	Occupation #1	Occupation #2:	Occupation #3:	Occupation #4:
What duties am I really looking forward to?	·			
What part of this work suits my interests & abilities?				
What do I value that the company & employees value?				
Can I survive on the salary & benefits?				

### 2. Know the Labour Market

	Occupation #1	Occupation #2:	Occupation #3:	Occupation #4:
Does the work schedule suit				
my family life? Can it be				
worked out?				
What training/ education do I				
need?				
How much will this				
training/education cost me?				
Can I get the				
training/education locally?				
Where?				
Rate these occupations 1-4				

## CONGRATULATIONS! YOU HAVE NOW COMPLETED SECTION 2. KNOW THE LABOUR MARKET.

You have rated your top occupations of interest and are now ready to move on to **SECTION 3. PUTTING IT ALL TOGETHER.** 

### Where to Go for What You Want

There is a danger in trusting one source of information – because this information will play a key role in your decisions. So it is important to dig for yourself, from several sources, for up-to-date information.

Resource Titles	What's Inside & Notes	What it's Good For	
Government of Canada LMI info http://www.jobbank.gc. ca/home- eng.do?lang=eng	Occupational information related to your own province	<ul> <li>Information wages, outlooks and projections by occupation and/or city.</li> </ul>	
Career Cruising www.careercruising.com	<ul> <li>Career matchmaker – complete interest finding tool matched with occupations.</li> <li>Occupational profiles job description, work conditions, earnings, education/training, career paths, related jobs, links to other resources.</li> <li>900 interviews with real people in the occupations.</li> <li>Education and apprenticeship information.</li> </ul>	<ul> <li>Find out where your interests lie.</li> <li>Find matching occupations</li> <li>Find out from real people what it's like.</li> <li>Link to education, training, apprenticeship programs for where you can get education, length of training and cost.</li> </ul>	
Sector Council websites	<ul> <li>Many have excellent career description sections. Many have job boards.</li> <li>Some examples:         <ul> <li>http://www.buildforce.ca/en - huge range of occupation descriptions, wages, career paths, training, videos real life interviews, outlook by province</li> <li>www.careersinoilandgas.ca - career profiles of real people in occupations, education options and where to go for them</li> <li>www.acareerinmining.ca - in Career Paths find great descriptions of occupations and their career pathways</li> </ul> </li> </ul>	<ul> <li>Career descriptions –         duties, skills and training –         are usually more up-to-date         than national occupational         sites.</li> <li>If there is a job board it will         give you company names –         good for information         interviewing and for finding         out which provinces hire         more.</li> <li>Any salaries need to be         checked against the salaries         in your own region.</li> <li>Any provincial associations         and marketing         organizations on these sites</li> </ul>	

	<ul> <li>In Employment Profiles read career profiles of real people and see salary card – chart of salaries for the occupations</li> <li>www.cthrc.ca – Take a tourism career quiz, Tourism Career profiles, Formal Education tourism programs and institutions, tourism training and certification programs, Job search websites; in Resources you will find provincial associations and marketing organizations</li> <li>http://www.buscouncil.ca – occupations in the industry, benefits, working conditions, where the jobs are – employers in your province, training needed</li> <li>www.eco.ca 100 environmental occupations (have to sign in)</li> <li>http://www.careersinwood.ca/occupations in the industry, where the jobs are – by province</li> </ul>	are good for information interviews about job opportunities and wages and training and hiring practices.
Essential Skills Profiles  http://www.hrsdc.gc.ca/ eng/workplaceskills/LES/ profiles/profiles.shtml	Essential skill requirements for hundreds of occupations	Find out what is required in specific occupations in terms of reading, writing, document use, numeracy, oral communication, thinking, working with others, computer use and continuous learning.
NOC - National Occupational Classification <a href="http://www5.hrsdc.gc.ca">http://www5.hrsdc.gc.ca</a> /NOC/English/NOC/2011 /Welcome.aspx	<ul> <li>Description of occupations and job titles with learning and experience needed.</li> <li>Choose "Search the NOC" at very top of left menu.</li> <li>Choose "Index of Titles" for your search and look alphabetically at hundreds of job titles. Or choose "Structure" for your search. You can ask to search by skill type (pick your</li> </ul>	<ul> <li>Find a large list of jobs titles.</li> <li>Find related fields to consider for work in the section: "Classified Elsewhere."</li> <li>No job prospects here. Not as up-to-date as many sector council websites or Career Cruising.</li> </ul>

	area of interest) and skill level (pick the level of training you have or want).	
Occupational Profiles: http://www1.gnb.ca/010 5/op-pp/Default.aspx	Occupational profiles, employment prospects and hiring demand information.	<ul> <li>Find a long list of occupations.</li> <li>Find sample job titles and the information about the nature of the work and main duties.</li> </ul>

## **Career Exploration Websites**

#### Career Cruising - www.careercruising.ca

You need an I.D. and password from resource center staff. Occupational Descriptions, career quizzes, educational institutions and videos of working people.

#### Career Development in Manitoba - www.manitobacareerdevelopment.ca

Regardless of which Province you live in the career decision making model is designed to guide you through life long career development.

#### Monster.ca - <a href="http://career-advice.monster.ca/">http://career-advice.monster.ca/</a>

Access a wealth of job descriptions as well as self-assessment quizzes.

#### Youth Employment Information - www.vouth.gc.ca

How to plan your career, learn about your interest and skills, and much more.

#### Skills Canada - www.skillscanada.com

Information regarding the many skilled trades and technologies careers available to young Canadians and upcoming events.

#### The Canadian Apprenticeship Forum - www.caf-fca.org

Find links to all Provincial/Territorial apprenticeship branches and key industry partners.

## Government of Canada – Job Bank - <a href="http://www.jobbank.gc.ca/home-eng.do?lang=eng">http://www.jobbank.gc.ca/home-eng.do?lang=eng</a>

A career tool to help you plan for your future. It provides useful information about 226 occupational groups and describes the work experiences of recent graduate from 155 programs of study.

#### Careers That Work - www.careersthatwork.ca

Industry sector info and links to many relevant resources.

### List of Canada's Sector Councils

#### **Members**

Aboriginal Human Resource Council

http://www.aboriginalhr.ca

Tel: (306) 956-5360

**Apparel Connexion** 

http://www.apparelconnexion.ca

Tel: (514) 388-7779

**Build Force Canada** 

http://www.buildforce.ca/en

Tel.: 613-569-5552

BioTalent Canada

http://www.biotalent.ca Tel: (613) 235-1402

Canadian Agricultural Human Resource Council

http://www.cahrc-ccrha.ca/

Tel: (613) 745-7457

Canadian Apprenticeship Forum

http://www.caf-fca.org

Tel: (613) 235-4004 ext. 202

Canadian Council for Aviation and Aerospace

http://www.avaerocouncil.ca

Tel: (613) 727-8272

Canadian Council of Professional Fish Harvesters

http://www.fishharvesterspecheurs.c

Tel: (613) 235-3474

Canadian Steel Trade and Employment Congress

http://www.cstec.ca/

Tel: 416-480-1797 ext. 223

Canadian Supply Chain Sector Council

http://www.supplychaincanada.org















Canadian Council for Aviation & Aerospace







Conseil canadien sectoriel de la chaîne d'approvisionnement Community Foundations of Canada

http://www.cfc-fcc.ca

Tel: 613-236-2664

Canadian Tourism Human Resource Council

http://www.cthrc.ca Tel: (613) 231-6949

Cultural Human Resources Council

http://www.culturalhrc.ca

Tel: (613) 562-1535

ECO Canada

http://www.eco.ca

Tel: (403) 233-0748

Electricity Human Resources Canada

http://electricityhr.ca

Tel: (613) 235-5540

Food Processing HR Council

http://www.fphrc.ca

Tel: (613) 237-7988

Forum for International Trade Training

http://www.fitt.ca

Tel: (613) 230-3553

Information and Communications Technology Council

http://www.ictc-ctic.ca Tel: (613) 237-8551

Mining Industry Human Resources Council

http://www.mihr.ca Tel: 613.270.9696, Ext 23

Motor Carrier Passenger Council of Canada

http://www.buscouncil.ca

Tel: (905) 884-7782

Petroleum Human Resources Council of Canada

http://www.petrohrsc.ca

Tel: (403) 537-1230























Police Sector Council

http://www.policecouncil.ca Tel: (613) 729-2789

Wood Manufacturing Council

http://www.wmc-cfb.ca

Tel: (613) 567-5511

Association of Canadian Community Colleges

http://www.accc.ca

Canadian Council of Technicians and Technologists

http://www.cctt.ca

Engineers Canada

http://www.engineerscanada.ca

Tel:

Installation, Maintenance and Repair Sector Council

http://www.imrsectorcouncil.ca

Tel:








Association des collèges communautaires du Canada



Canadian Council of Technicians and Technologists Conseil canadien des techniciens et technologies







## CAREER DECISION-MAKING GUIDE SECTION 3

#### 3. PUT IT ALL TOGETHER

Based on all the information you have gathered, you will now do the following:

- 1. Set a career goal
- 2. Develop an action plan

## Is this section really for you?

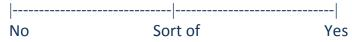
All the work you have done in the first two sections has helped you to see the type of career you want to have. You have identified and researched occupations that fit with your personal profile. You have taken important steps towards a satisfying career.

Here's a quick check-in to see if this section is relevant to you:

#### 1. I am pretty clear on the kind of career I want.



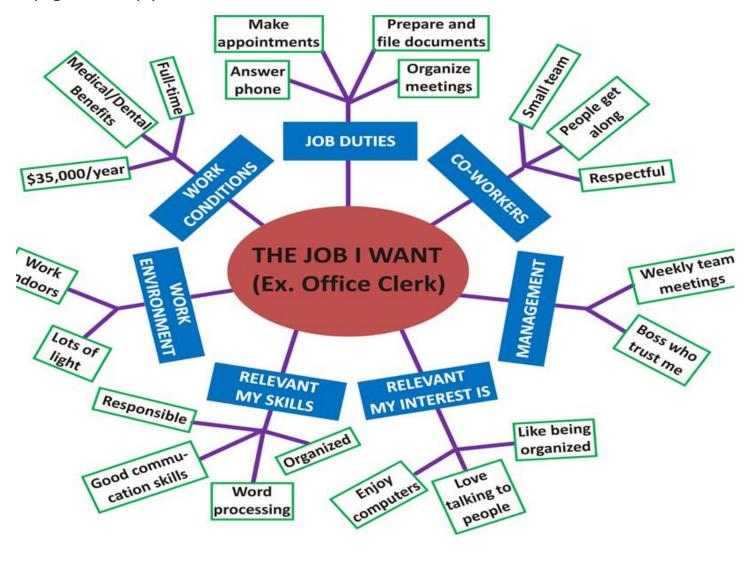
#### 2. I have identified one occupation that I think is right for me.



If you answered "SORT OF" or "NO" to either of these questions, you may be still debating between a few occupations. If so, go to the next page and then use the Decision Making Worksheet (page 62) to help you make a decision.

IF YOU ANSWERED "YES" TO THESE TWO QUESTIONS, you are ready to set your career goal and develop your action plan. You can go directly to page 67 to get started.

For each occupation you're considering, you'll want to look at it in the context of what's important to you personally. Here's an example of the kinds of things you may want to consider. The Decision-Making Worksheets on the next pages will help you:



## **Decision Making Worksheet**

List the occupations that had the highest ratings from your Section 2 research.

These Occupations are the HIGHEST RATINGS from my Section B research:

- 1.
- 2.
- 3.

This worksheet will help you to decide which among these options is likely going to be the best fit for you. Remember, as much as making a decision for a career is important, if you make the wrong choice initially, it's not fatal. Keep in mind that the choice you are making now doesn't have to be perfect. It is the best you can make based on what you know about yourself and the labour market at this moment.

The information you researched in Section 2 has provided you with a good foundation of information, but there are other personal factors you can now add to help you make your decision. Complete this worksheet (pages 62-64) and then consider how your answers may help you decide between the 3 occupations listed above.

#### **Places of Work - My Preferences**

Your work environment is where you'll be spending your working hours, so ideally it's somewhere you feel good. Think about what is important to you. Do you need to be outdoors? Do you want a lot of windows? Would you be happier at a desk in your own private area, or working side-by-side with others? Is it important that you get to move around a lot?

In terms of work environment or atmosphere, I know I want:	
I may need/want to find out more about:	

#### Where to go:

- Ask local employers and employees.
- Find local companies in yellow pages and use your information interviewing skills to gather information.

#### **Local Opportunities**

You may be happy to move to find the work you want, or it may be important for you to stay in your own community. Either way, you need to know what is available locally.

In terms of local job opportunities for the 3 occupations I'm considering, I know

I may need/want to find out more about:

#### Where to go:

- Ask local employers and employees.
- Find local companies in yellow pages and use your information interviewing skills to gather information.

#### **Education-Training- My Preferences**

It's important to know as much about the educational requirements of the occupations you're considering and how easy/hard it will be for you to meet them.

Do you know...whether you'll need upgrading before you can start occupational training? How many years/months are you willing to spend on training? How far can you travel to do your training? What funding options are available to you to pay for training?

I may need/want to find out more about:

\_\_\_\_\_

#### Where to go:

There is a list of **EDUCATIONAL INSTITUTIONS AND APPRENTICESHIP INFORMATION for your province** in the **Resources** at the end of SECTION 3 (page 71-72). To find out where you might study or train inside or outside of your province and information on requirements and funding, visit <u>www.canlearn.ca</u>.

Once you have a specific local training program in mind, visit their website, call them or – better yet – make an appointment to actually visit and talk to someone there. Find out about the program, entry requirements, how long it takes, what is expected of students, their approach to instruction, how much it costs, how to apply and when it starts.

#### **Daily Activities- My Preferences**

Too often, people train for careers only to find they don't actually like the work once they get there. Do you like to organize files, use large equipment, deal with the public or work at a computer screen? What daily activities are involved in the occupations you're considering?

l like :	
I may need/want to find out more about:	

#### Where to go:

Ask local employers and employees.

In terms of daily activities, I know

 Visit <u>www.careercruising.ca</u> for videos of working people. If you need an access code, visit your local library, guidance office, post-secondary Career Centre or public employment service.

#### **Working with Others- My Preferences**

When it comes to work, are you a loner or do you need lots of interaction with others? Do you like a workplace with lots of talking and laughing, or do you prefer silence? Do you like to be supervised closely, or left to figure things out on your own? Do you want to be part of decision-making or do you want to just be told what to do?

In terms of working with others, I know I like:	
I may need/want to find out more about:	

#### Where to go:

- Ask local employers and employees.
- Visit <u>www.careercruising.ca</u> for videos of working people. If you need an access code, visit your local library, guidance office, post-secondary Career Centre or public employment service.

Looking at your worksheets, think about how the 3 occupations you're considering "fit" with your own personal preferences. With all the information you've gathered so far, you may be ready now to narrow down to one occupation (at least for now) that you want to pursue.

#### REMEMBER:

Every action or decision comes with a certain amount of risk. There is always a level of uncertainty that comes with career choices.

Trust your capacity to decide, learn and adapt to change.

The next page brings you to the last part of this guide: Goal setting and action planning.

## Setting a Career Goal and Planning Action

Career goals are goals that you set for your career path. They can be anything from your career choice to where you want to be in your career in a certain number of years. A career goal is identifying in which fields and occupations you want to spend your working life. Setting a goal will help you define what you want to achieve in a more specific way.

Here are a few examples of career goals:

I want to be a medical assistant and work in hospitals

I want to be a welder and work in construction

I want to be a graphic designer and have my own company

Based on the research and thinking you have done previously, write your career goal. It could be short term, anywhere from tomorrow to six months from now, longer term 2 - 5 years, or a lifetime goal. Then, the action plan will define some stepping stones to get where you want to go.

My Goal Statement		

Regardless of the kind of goal, developing an action plan will often make the difference between moving forward and stalling. There are a lot of examples showing that those who develop and record a concrete plan for reaching a goal are much more likely to attain it.

### **Action Plan**

An action plan starts with the goal statement. Write your goal statement.

My Goal:			

What do you need to do to reach that goal? List all the action steps that you will have to take to reach your goal. Be attentive to timing here: some actions may need to happen before others (like getting formal training before looking for a job).

	Action steps	Do this	Result	Done
	-	by		
1.				
2.				
3.				
4.				
5.				
6.				
7.				
8.				
9.				

While you are developing your action plan, do you anticipate any challenges or barriers that you may have to overcome in implementing your action plan? It is important to be aware of the possible difficulties ahead of you so you can be prepared and overcome them faster.

List the possible challenges/barriers you may encounter and how you plan to overcome them.

Possible barriers to overcome (e.g. I don't know how to register for a program.)	Plan to overcome the barriers (e.g. I will go to the college (or phone) and ask.)

While you may start your plan with a lot of enthusiasm, for many reasons, you may experience a decrease of motivation over time. Is there anything that would help you stay motivated along the way? It could be a periodic reminder of your goal, a reward for a successful step, a friend who could encourage you, etc. List ways that you think may help you to keep motivated and moving forward to reach your goal.

How I will stay motivated

Reaching your goal will take time, energy, effort and maybe money. Think about how you will reward yourself for completing your goal. Knowing that this reward is waiting for you can help to keep you going in difficult times. It is up to you...

Reward for completing my goal		

An action plan needs to be monitored, followed-up and adapted if needed. This last box presents some follow-up questions that you could be asking yourself to ensure your action plan is still relevant.

#### **My Plan in Progress**

What new pieces of information could I add to my plan (put in my portfolio or journal)?

How will the new information change my plans?

How far away am I from reaching my goal? Do I need to do anything to ensure I will meet my goal?

Have I reached my goal? If not, what is keeping me from moving forward?

If I have reached my goal, do I have/do I need a new goal? (Remember to start the decision-making process again).

I will evaluate my progress again in (days, weeks, month and year).

Adapted from: The Life-Work Portfolio, by Catherine H. Van Dyke, Judith Hoppin and Nancy Perry. Washington, DC: NOICC, 1995.

You have now completed the whole process of career decision making. Hopefully, you are comfortable with your choice and sometime down the road, you will have reached your career goal.

Keep in mind that building a career is an ongoing lifelong process that will lead you to work satisfaction as long as it is based on a good understanding or yourself and the labour market.



## **Education Institutions**

- http://www.canlearn.ca/eng/index.shtml CanLearn is a federal site devoted to supporting Canadians in their education and training. It includes a wide range of information on planning for, financing and succeeding with education and training.
- Contact, or better yet, visit the post-secondary institution you're considering. Addresses and phone numbers are available on their respective websites. To make this REALLY easy for you, here are links to listings of all post-secondary institutions in Canada:
  - o Universities Canada: <a href="http://www.univcan.ca/universities/member-universities/">http://www.univcan.ca/universities/member-universities/</a>
  - Colleges and Institutes Canada: <a href="http://www.collegesinstitutes.ca/our-members/member-directory/">http://www.collegesinstitutes.ca/our-members/member-directory/</a>
  - o Polytechnics Canada: <a href="http://www.polytechnicscanada.ca/">http://www.polytechnicscanada.ca/</a>

## New Brunswick Apprenticeship Information

- <a href="http://www.tradelinks.ca/menu-eng.html">http://www.tradelinks.ca/menu-eng.html</a> provides information on job forecasts in the trades' industry, designated occupations in the trades and training and education requirements.
- <a href="http://caf-fca.org/apprenticeship-in-canada">http://caf-fca.org/apprenticeship-in-canada</a> promotes apprenticeship as a valued post-secondary pathway to youth, parents and employers, leading to rewarding careers in high-demand professions.
- <a href="http://www.skillscanada.com/">http://www.skillscanada.com/</a> Skills/Compétences Canada is a national, not-for-profit organization that actively promotes careers in skilled trades and technologies to Canadian youth.

## **Page Finder**

Sec	tion 1: Know Yourself	5
	Is this section really for you?	6
	Values Worksheet	9
	Personal Characteristics Worksheet	10
	Abilities Worksheet	11
	Interest Worksheet	12
	Personal Profile Worksheet	13
	Occupations of Interest	14
	Career Exploration Websites	16
	Sector Information Charts	17
Sec	tion 2: Know the Labour Market	.31
	Is this section really for you?	33
	Worksheet: What I Found Out	37
	Your First Resource: Indirect Occupational Information	39
	Your Next Resource: Direct Occupational Information	43
	Worksheet: Interview Notes	48
	Comparison Chart	49
	Where to Go for What You Want	52
	Career Exploration Websites	55
	List of Sector Councils	56
Sec	tion 3: Put it All Together	.59
	Is this section really for you?	60
	Decision-Making Worksheet	62

56
67
71
72